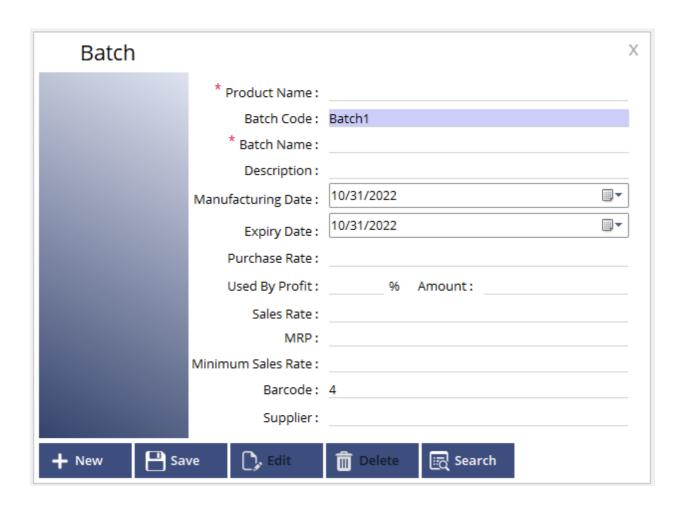
Pharmacy Management

The pharmacy management system, is a system that stores data and enables functionality that organizes and maintains the medication use process within pharmacies.

It helps automate the pharmacy workflow. This includes such tasks as preparing medicines and controlling the inventory, making drug orders, handling billing, identifying dosage and Manufacturer and more.

Masters

1. Batch



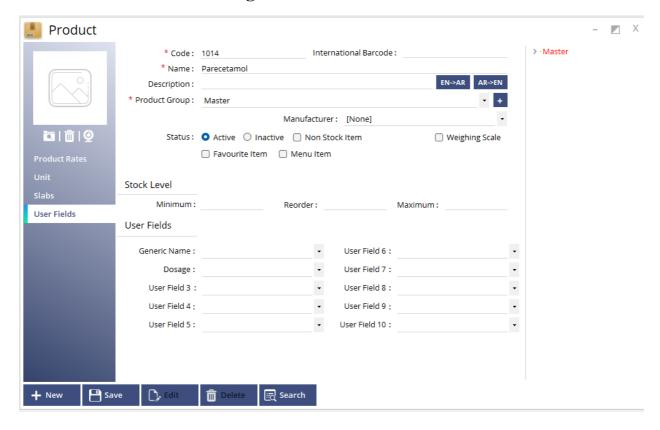
With batch creation, one can create product batches with batch name, manufacturing date, expiration date, etc. On the basis of the same, products can be purchased and sold batch-by-batch. Also, expired products can be filtered separately.

2. Manufacturer



Using this window, one can create the name of the manufacturer of the product and select it to product at product creation window. Hence we can filter manufacturer wise in reports.

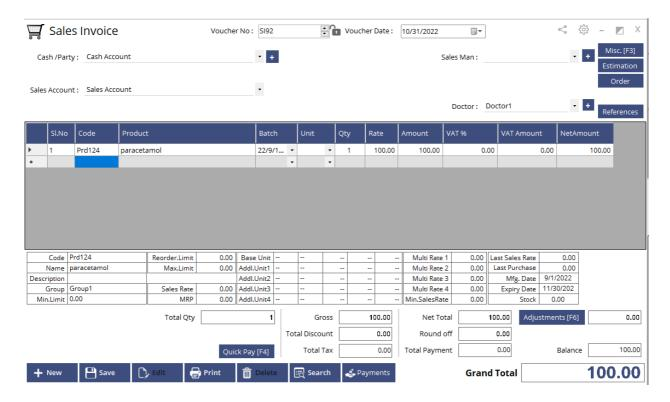
3. Generic Name & Dosage



On the product master, along with other details, one can specify the generic name and dosage of the medication under user field 1 & 2. This can be seen at the time of purchase or sale.

Transactions

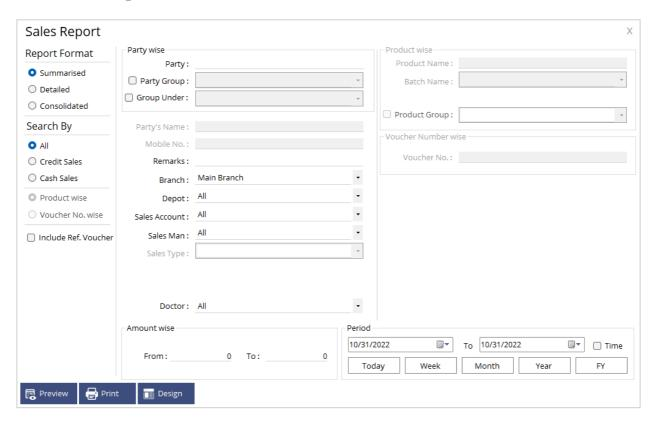
Doctor Name



One can choose the name of the doctor on the sales invoice in accordance with the prescription.

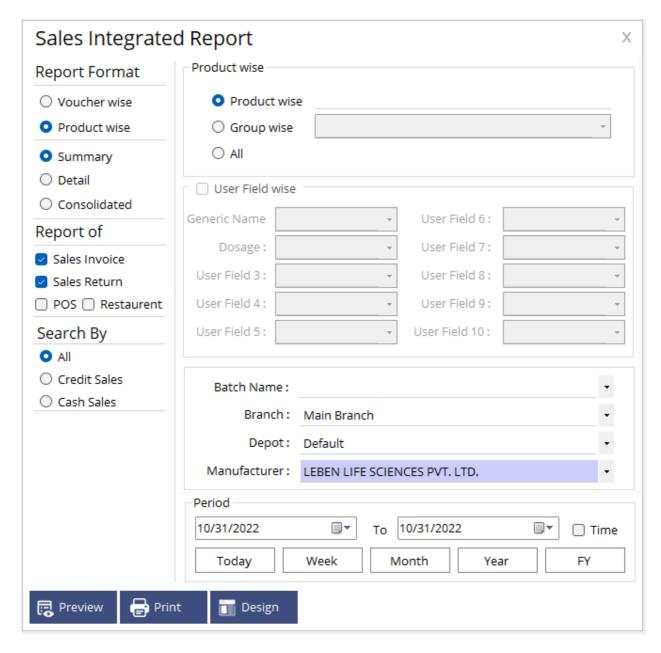
Reports

1. Sales report



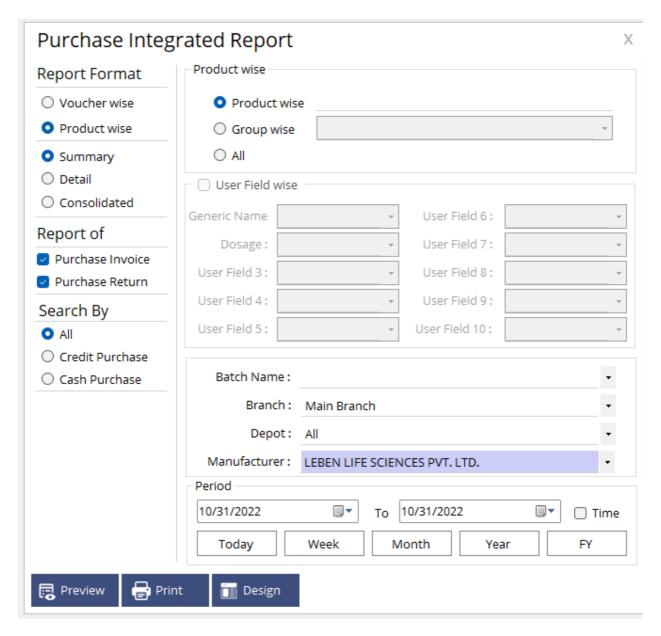
You can filter sales by doctor name in the sales report by selecting the name of the doctor.

2. Sales Integrated Report



On sales integrated report-product wise can filter by manufacturer & batch

3. Purchase integrated report



On purchase integrated report-product wise can filter by manufacturer & batch.